Details of Appellate Tribunal-Form C

Advisory Committees -Form E Details of Criminal Cases-Form D Human Resources and Enforcement Activities Financial Year: 2024-2025 Yes 1. Separate Food Safety Department * 2. Food Safety Commissioner Additional Charg > Food Safety Commissioner * Sh. Sanjeev Khirwar, IAS Name of Commissioner * Address * OFFICE OF PRINCIPAL SECRETARY (HEALTH AND MEDICAL EDUCATION) CIVIL SECRETARIAT, LEH, **UT LADAKH** Telephone No. 01982-259305 Mobile No. * 9811318939 prsecladakh@gmail.com **Email** 3. Nodal Officer Name of Nodal Officer * SH. THAMCHOS GURMEEt Address * **DUMBACHAN AGLING**

Telephone No.	0982-256111				
Mobile No. *	8492924050				
Email	foodsafetyladakh@g	gmail.com			
4. Designated Officer					
Ideal No. of DOs *	2		Sanctioned Posts of DOs *	2	
Part Time DOs *	0		Full Time DOs *	2	
Remarks (if any)	NIL				
5. Food Safety Officer					
Ideal No. of FSOs *	8		Sanctioned Posts of FSOs *	7	
Part Time FSOs *	8		Full Time FSOs *	0	
Remarks (if any)	NIL				
		Submit			

Details of Criminal Cases-Form D Advisor	y Committees -For	m E		
DETAILS OF ADJUDICATION (CIVIL O	CASES)			- x
Financial Year: 2024-2025				
6. Number of Adjudicating Officers *	2			
7. No. of Civil Cases with A.O.				
a) Pending cases in the beginning of FY (1st April) *	12	b) Cases filed during the FY *	41	
c) Cases decided during the FY *	38	d) Pending cases at the end of FY (31st March) *	15	
8. Break up of civil cases pending at the end	l of year (31st Marc	h) (Total Pending should be equal to 7 d))		
a) No. of pending cases which were filed in 2024-2025 *	15	b) No. of pending cases which were filed in 2023-2024 *	0	
c) No. of pending cases which were filed in 2022-2023 *	0	d) No. of pending cases which were filed 2021-2022*	0	
e) No. of pending cases which were filed in 2020-2021 & earlier *	0			
9. Break up of civil cases decided in the yea	r			
a) No. of cases withdrawn *	0	b) No. of cases decided without penalty*	2	
c) No. of cases decided with penalty *	36			
10. Break up of amount in the year				

a) Total amount of Penalty imposed in	1061000		b) Total amount realised (Rs.) *	761000	
the year (Rs.) *					
		Submit			

FSSAI Annual Report Portal

Application is designed, hosted and maintained by Food Safety & Standards Authority of India

Human Resources and Enforcement Activities	-Form A DETAILS OI	F ADJUDICATION (CIVIL CASES) -Form B	Details of Appellate	Tribunal-Form C	
Details of Criminal Cases-Form D Advisor	y Committees -Form E				
Details of Appellate Tribunal					-
Financial Year: 2024-2025					
11. Is Appellate Tribunal constituted and operationalized *	Yes 🗸				
12. No. of Appellate Tribunal Cases					
a) Pending cases in the beginning of FY (1st April) *	0	b) Filed cas	ses during the FY *	1	
c) Cases decided during the FY *	0	d) Pending cases at	the end of FY (31st March *	1	
13. Break up of Appellate tribunal cases dec	ided in during the FY				
a) No. of Cases where decision of AO Court was upheld *	0		ere decision of AO ourt was dropped *	0	
		Submit			

Human Resources and Enforcement Activities -Form A

DETAILS OF ADJUDICATION (CIVIL CASES) -Form B

Details of Appellate Tribunal-Form C

Details of Criminal Cases-Form D

Advisory Committees -Form E

DETAILS OF CRIMINAL CASES				-
Financial Year: 2024-2025				
14. No. of Criminal Cases				
a) Pending cases in the beginning of FY (1st April) *	0	b) Cases filed during the FY *	0	
c) Cases decided during the FY *	0	d) Pending cases at the end of FY (31st March) *	0	
15. Break up of criminal cases pending at th	ne end of year (31s	t March) (Total Pending should be equal to 14 d))		
a) No. of pending cases which were filed in 2024-2025 *	0	b) No. of pending cases which were filed in 2023-2024 *	0	
c) No. of pending cases which were filed in 2022-2023 *	0	d) No. of pending cases which were filed in 2021-2022*	0	
e) No. of pending cases which were filed in 2020-2021 & earlier *	0			
16. Criminal cases decided in year				
a) No. of cases convicted *	0	b) Total amount of penalty imposed (Rs.)	0	
c) Total amount realised (Rs.) *	0			
o,,	_			

- ×

Application is designed, hosted and maintained by Food Safety & Standards Authority of India

FSSAI Annual Report Portal

Modification Registration *

0

Modification License *

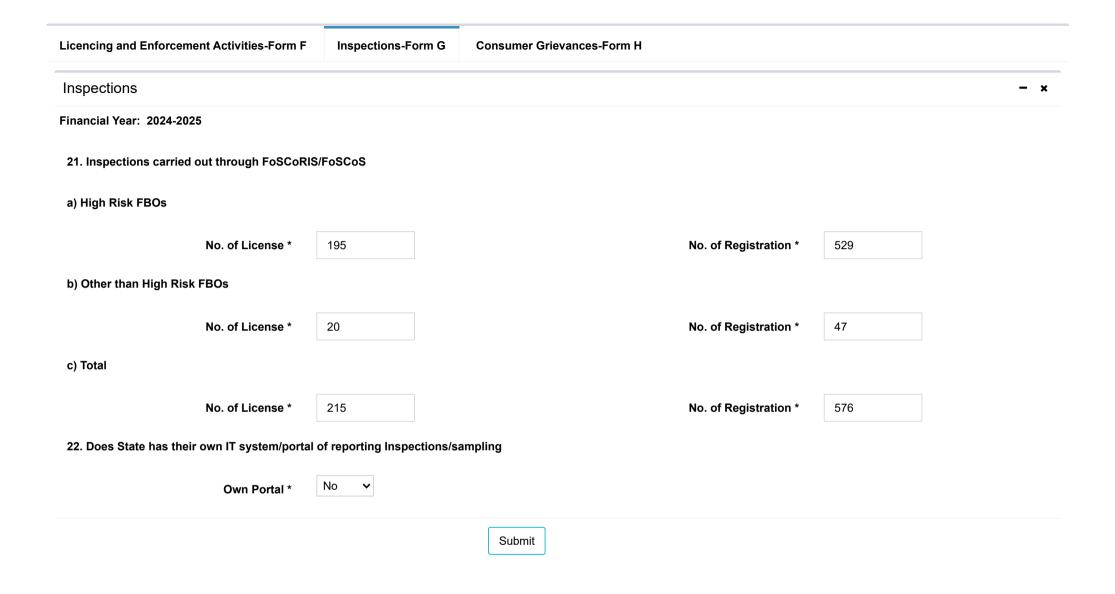
0

- ×

Renewal License * 202 Renewal Registration * 0

Application is designed, hosted and maintained by Food Safety & Standards Authority of India

FSSAI Annual Report Portal

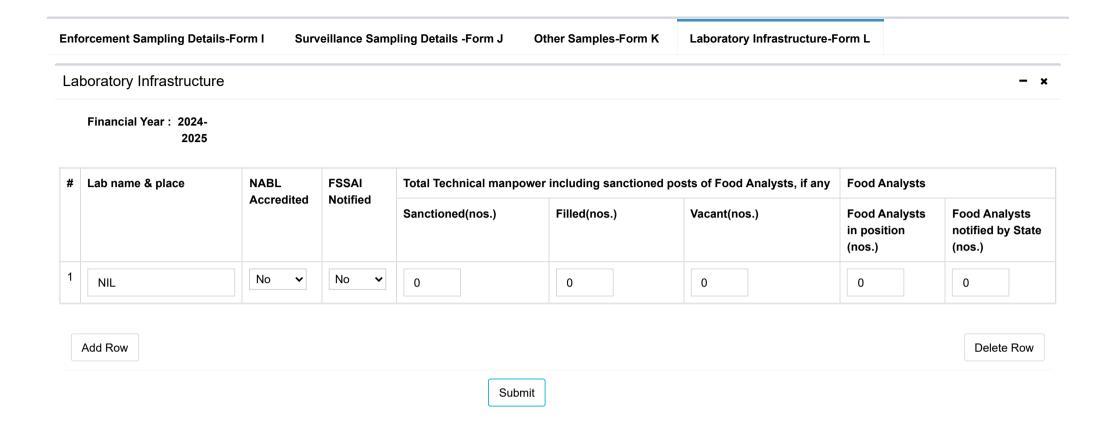


Licencing and Enforcement Activities-Form F	Inspections-Form G	Consumer Grievances-Form H		
Consumer Grievances				
Financial Year: 2024-2025				
23. Total consumer concerns pending in the	beginning of FY (1st April)			
Food Safety Connect portal *	0	Other portals	s/Manual & other sources *	0
24. Total consumer concerns received during	g the year			
Food Safety Connect portal *	1	Other portals	s/Manual & other sources *	31
25. Total consumer concerns resolved durin	g the year			
Food Safety Connect portal *	1	Other portals	:/Manual & other sources *	31
26. Total consumer concerns pending at the	end of FY (31st March)			
Food Safety Connect portal *	0	Other portals	Manual & other sources *	0
27. Does the State has their own consumer of	complaint portal/ helpline nu	mber		
Own Portal *	Yes 🕶			
Portal Details *	CPGRAMS HTTP://PGPORTAL.GOV.I	N		

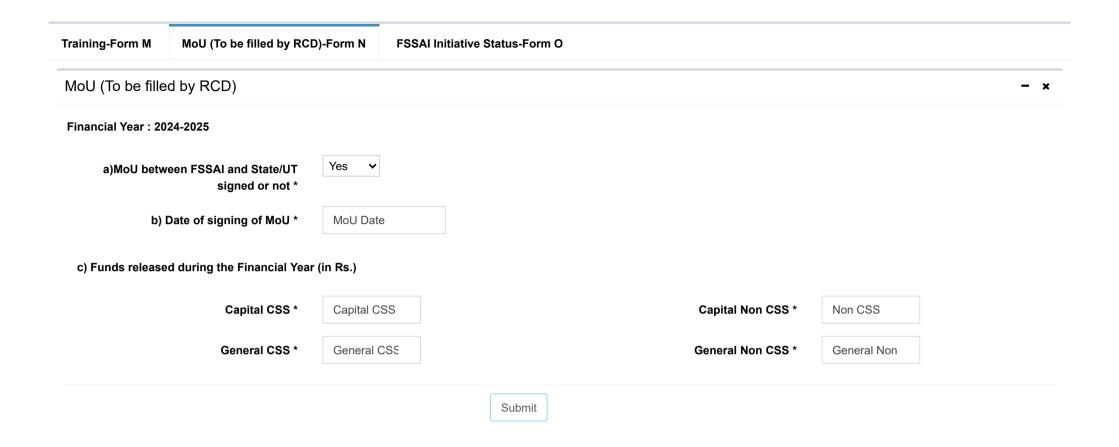
forcement Sampling Details-Form I	Surveillance Sampling	g Details -Form J	Other Samples-Form K	Laboratory Infrastructu	ure-Form L
urveillance Sampling Details					
Financial Year : 2024- 2025					
35. No. of food samples collected durin the yea	-		36. Total no. of sampl have been upl	les, details of which loaded on FoSCoS *	2641
. No. of food samples analysed durin	-			samples found non- ng, during the year *	90
39. Number of food samples found adu	Iterated, unsafe, substa	andard and misbrand	ded		
Unsafe	* 40			Substandard *	37
Labelling defects/Misbranded	I* 13			Misleading claims *	0
Others	5 * 0				
				. _	
0. Details of specific surveillance sam	ipling carried during the	e year such as milk,	oil, packaged drinking water et	ic .	

Enforcement Sampling Details-F	Form I Surve	eillance Sampling Details -Form J	Other	Samples-Form K	Laboratory Infrastructure-Form L		
Other Samples							- ×
Financial Year : 2024- 2025							
41. No. of food samples recei	ved during the y	ear					
MDM *	79	P	PDS *	362	ICDS	31	
42. Number of food samples	analysed during	the year					
MDM *	76	P	PDS *	359	ICDS :	28	
43. Number of food samples t	found non confo	rming					

	Unsafe	Substandard	Labelling defects/Misbranded	Misleading claims	Others
MDM	0	0	0	0	0
PDS	0	19	0	0	0
ICDS	0	0	0	0	0



Training-Form M	MoU (To b	oe filled by RCD)-Form N	FSSAI Initiative Status-Form O				
Training								- x
Financial Year :	2024- 2025							
44. Regulatory Tra	ainings:							
a) Held by I	FSSAI durin	g the year *	1					
Lab Trainings:								
a) Held by I	FSSAI durin	g the year *	0		b) Held by	/ State during the year *	0	
45. FoSTaC :								
a) No. of training	g held: *	10		b) No. of food handlers trained :*	250		arks/ status date if any :	
				Submit				



raining-Form M	MoU (To be filled by RCD)-Form	N FSSAI Initiative Status-Form O			
SSAI Initiative	Status				-
Financial Year	: 2024- 2025				
46. Food Fortifica	ation				
	Total Districts in state 2				
Number of distric	cts covered under Food Safety Net	Program for each fortified commodity			
	Oil	Milk	Wheat	Rice	Salt
IDM	2	2	0	2	0
PDS	0	0	2	2	0
CDS	2	2	0	2	0
Open market no	of brands available in state per con	nmodity			
				.	
Dil	Milk	Wheat		Rice	Salt
18	6	0		0	1
Remarks/ status	update if any :				

a) No. of certified hubs: *	0	b) No. of hubs underprocess :*	0	c) Remarks/ status update if any :	REMARKS
48. Clean and Fresh Fruit & Ve	egetable markets :				
a) No. of certified market: *	0	b) No. of markets underprocess :*	0	c) Remarks/ status update if any :	REMARKS
49. PoW (Place of Worship) :					
a) No. of certified places of worship: *	0	b) No. of places of worship underprocess :*	0	c) Remarks/ status update if any :	REMARKS
50. Hygiene Rating :					
a) No. of establishments having hygiene ratings: *	0	b) Remarks/ status update if any :	REMARKS		
51. Eat Right School :					
a) No. of certified schools : *	0	b) No. of schools underprocess :*	0	c) Remarks/ status update if any :	REMARKS
52. Eat Right Campus :					
a) No. of certified campus : *	0	b) No. of campus underprocess :*	0	c) Remarks/ status update if any :	REMARKS
53. RUCO (Repurpose used co	ooking oil) :				

a) No. of aggregators operating in the State : *	0	b) Used cooking oil collected during the year(in Kg.) :*	0	c) Remarks/ status update if any :	REMARKS	
		Submit				

Application is designed, hosted and maintained by Food Safety & Standards Authority of India

FSSAI Annual Report Portal

Lab Testing Report of Enforcement Sample Product-Wise Lab Testing Report of Enforcement Samples Product-wise Lab Testing Report of Surveillance Samples

Annual Public Laboratory Testing Report of Enforcement Sample

Financial Year: 2024-2025

1. # State /UT	1. # State /UT No. of No. of Samples Wherein Analyis Samples Samples Analysed Report Awaited Non-Conforming Non-Conforming						s		Details of Civil Cases						Details of Criminal Cases							
				lifted in previous year	From samples lifted and analysed	unsafe	Sub standard	Labelling defects/ Misbranded	Misleading claims	Others	No. of Cases Launched	No. of Case	P		Pending		No. of Cases Launched	s			No. of Pending Cases	
				but Analysis Report declared this year	this year							Convicted		Penalties Realised(Rs.)	In AO Court	In Apellate Tribunal		Convicted with Fine and Imprisonment	Acquitted	Penalties Imposed(Rs.)	Penalties Realised(Rs.)	
Ladakh	421	412	9	3	42	22	11	11	1	0	38	38	106100	761000	15	1	0	0	0	0	0	0

_ ~

Product-Wise Annual Laboratory Testing Report of Enforcement Samples

Financial Year: 2024-2025

#	FOOD PRODUCT CATEGORY	No. of	No. of	No. of	Details of	Non-Conform	ng Samples			No. of Case	s Launched	No. of Case	es decided (C	ivil)
		Samples collected	Samples Analysed	non-conforming Samples	unsafe	Sub standard	Labelling defects/ Misbranded	Misleading claims	Others	Civil	Criminal	Convicted	Acquitted	Amount of Penalty imposed(Rs.)
1	MILK & MILK PRODUCTS				ı			ı						
	1.1 PACKED MILK	16	16	0	0	0	0	0	0	0	0	0	0	0
	1.2 LOOSE MILK	0	0	0	0	0	0	0	0	0	0	0	0	0
	1.3 GHEE	2	2	1	0	1	0	0	0	1	0	1	0	150000
	1.4 KHOA	0	0	0	0	0	0	0	0	0	0	0	0	0
	1.5 ICE - CREAM	5	5	0	0	0	0	0	0	0	0	0	0	0
	1.6 BUTTER, PANEER, CHEESE and OTHER MILK PRODUCTS	21	21	1	0	1	0	0	0	1	0	1	0	5000
2	EDIBLE OILS, FATS & VANASPATI													
	2.1 EDIBLE OIL EXCEPT MUSTARD OIL	13	13	1	0	1	0	0	0	1	0	1	0	100000
	2.2 MUSTARD OIL	4	4	0	0	0	0	0	0	0	0	0	0	0
	2.3 FATS & VANASPATI	6	6	2	0	1	1	0	0	2	0	1	0	50000
3	FRUITS & VEGETABLES													
	3.1 FRESH FRUITS INCLUDING ARTIFICIAL RIPENING	0	0	0	0	0	0	0	0	0	0	0	0	0
	3.2 FRESH VEGETABLES HAVING CHEMICALS LIKE PESTICIDE RESIDUES, CONTAMINANT	9	9	0	0	0	0	0	0	0	0	0	0	0
	3.3 PROCESSED FRUIT & VEGETABLES PRODUCTS LIKE JAM, JELLIS, DATES ETC	32	32	6	3	2	1	0	0	0	0	0	0	0
	3.4 PICKLES	10	10	0	0	0	0	0	0	0	0	0	0	0
4	CEREALS, CEREALS PRODUCTS & PULSES	53	51	11	7	2	2	0	0	2	0	2	0	90000
5	MEAT AND MEAT PRODUCT	12	12	0	0	0	0	0	0	0	0	0	0	0

# F	OOD PRODUCT CATEGORY	No. of	No. of	No. of	Details of	Non-Conform	ing Samples			No. of Cases	s Launched	No. of Case	es decided (C	ivil)
		Samples collected	Samples Analysed	non-conforming Samples	unsafe	Sub standard	Labelling defects/ Misbranded	Misleading claims	Others	Civil	Criminal	Convicted	Acquitted	Amount of Penalty imposed(Rs.
6 E	GG AND EGG PRODUCTS	0	0	0	0	0	0	0	0	0	0	0	0	0
7 FI	ISH AND FISH PRODUCTS	11	11	0	0	0	0	0	0	0	0	0	0	0
8 S	WEETS & CONFECTIONERY													
8.	.1 SWEETS	12	12	0	0	0	0	0	0	0	0	0	0	0
8.	.2 CONFECTIONERY	26	25	3	0	1	2	0	0	1	0	1	0	100000
8.	.3 BAKERY PRODUCTS	42	42	1	0	1	0	0	0	1	0	1	0	5000
9 S	WEETENERS INCLUDING HONEY AND SUGAR				1									
9.	.1 SWEETENERS	0	0	0	0	0	0	0	0	0	0	0	0	0
9.	.2 HONEY	10	10	3	1	2	0	0	0	1	0	1	0	50000
9.	.3 SUGAR	3	3	0	0	0	0	0	0	0	0	0	0	0
9.	.4 JAGGERY	0	0	0	0	0	0	0	0	0	0	0	0	0
10 S	ALT & IODIZED SALT	4	3	0	0	0	0	0	0	0	0	0	0	0
11 S	PICES AND CONDIMENTS							1	'	<u>'</u>		· ·		
11	1.1 WHOLE	0	0	0	0	0	0	0	0	0	0	0	0	0
11	1.2 POWDER	34	34	3	2	0	1	0	0	0	0	0	0	0
12 B	EVERAGES													
12	2.1 ALCOHOLIC	0	0	0	0	0	0	0	0	0	0	0	0	0
12	2.2 NON-ALCOHOLIC (CARBONATED)	6	6	1	1	0	0	0	0	0	0	0	0	0
12	2.3 NON-ALCOHOLIC (NON CARBONATED) (INCLUDING THERMALLY PROCESSED FRU & VEGETABLES JUICES ETC.)	ITS 22	22	0	0	0	0	0	0	0	0	0	0	0
12	2.4 MINERAL WATER	0	0	0	0	0	0	0	0	0	0	0	0	0
12	2.5 PACKAGED DRINKING WATER	0	0	0	0	0	0	0	0	0	0	0	0	0
13 S	AVOURIES / NAMKEENS	26	26	3	0	0	3	0	0	2	0	2	0	100000

#	FOOD PRODUCT CATEGORY	No. of	No. of	No. of	Details of	Non-Conform	ing Samples			No. of Case	s Launched	No. of Case	es decided (C	ivil)		
		Samples collected	Samples Analysed	non-conforming Samples	unsafe	Sub standard	Labelling defects/ Misbranded	Misleading claims	Others	Civil	Criminal	Convicted	Acquitted	Amount of Penalty imposed(Rs.)		
14	TEA, COFFEE, COCOA, CHICORY & INFUSION	16	16	8	8	0	0	0	0	0	0	0	0	0		
15	INFANT MILK SUBSTITUTES	0	0	0	0	0	0	0	0	0	0	0	0	0		
16	INFANT FOOD (WEANING FOOD)	8	8	0	0	0	0	0	0	0	0	0	0	0		
17	SUPARI, CATECHU, PANMASALA & MOUTH FRESHNERS	0	0	0	0	0	0	0	0	0	0	0	0	0		
18	PREPARED FOOD															
	18.1 HOTELS/RESTAURANTS	0	0	0	0	0	0	0	0	0	0	0	0	0		
	18.2 CATERER/CLUB CANTEEN	0	0	0	0	0	0	0	0	0	0	0	0	0		
	18.3 DHABA/FOOD VENDING ESTABLISHMENT	0	0	0	0	0	0	0	0	0	0	0	0	0		
	18.4 MID-DAY MEAL/ICDS	0	0	0	0	0	0	0	0	0	0	0	0	0		
19	NEUTRACEUTICALS/HEALTH SUPPLEMENTS /FSMP/FSDU FOOD PRODUCTS	3	3	0	0	0	0	0	0	0	0	0	0	0		
20	FOOD ADDITIVES	6	6	0	0	0	0	0	0	0	0	0	0	0		
21	OTHER MISCELLANEOUS FOOD ARTICLES	9	9	2	1	0	1	0	0	2	0	0	0	0		

Product-wise Annual Laboratory Testing Report of Surveillance Samples

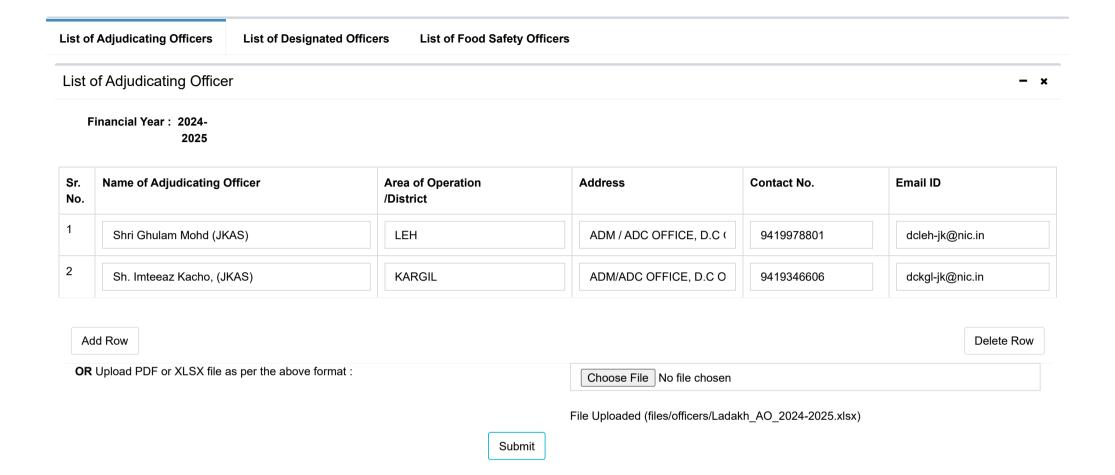
Financial Year: 2024-2025

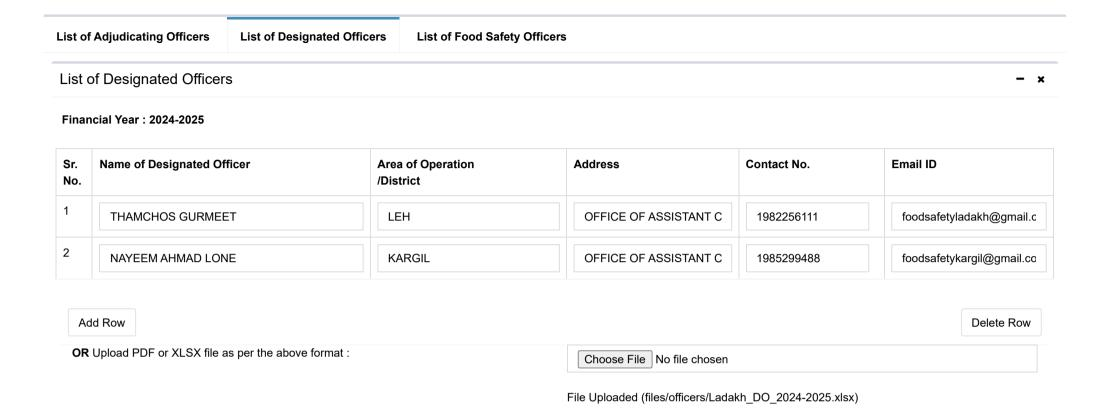
#		No. of	No. of	No. of	Details of Nor	n-Conforming Samp	oles		
	CATEGORY	Samples collected	Samples Analysed	non-conforming Samples	unsafe	Sub standard	Labelling defects/ Misbranding	Misleading claims	Others
1	MILK & MILK PRODUCTS			'	<u>'</u>	'	<u>'</u>	'	'
	1.1 PACKED MILK	75	73	3	0	0	3	0	0
	1.2 LOOSE MILK	4	4	3	0	3	0	0	0
	1.3 GHEE	25	25	0	0	0	0	0	0
	1.4 KHOA	0	0	0	0	0	0	0	0
	1.5 ICE - CREAM	0	0	0	0	0	0	0	0
	1.6 BUTTER, PANEER, CHEESE and OTHER MILK PRODUCTS	101	101	0	0	0	0	0	0
2	EDIBLE OILS, FATS & VANASPATI			'	<u> </u>			'	1
	2.1 EDIBLE OIL EXCEPT MUSTARD OIL	63	63	0	0	0	0	0	0
	2.2 MUSTARD OIL	19	19	0	0	0	0	0	0
	2.3 FATS & VANASPATI	10	10	2	0	2	0	0	0
3	FRUITS & VEGETABLES		'	'		1		'	'
	3.1 FRESH FRUITS INCLUDING ARTIFICIAL RIPENING	10	10	0	0	0	0	0	0
	3.2 FRESH VEGETABLES HAVING CHEMICALS LIKE PESTICIDE RESIDUES, CONTAMINANT	44	44	4	4	0	0	0	0
	3.3 PROCESSED FRUIT & VEGETABLES PRODUCTS LIKE JAM, JELLIS, DATES ETC	190	187	14	9	4	1	0	0
	3.4 PICKLES	35	35	0	0	0	0	0	0
1	CEREALS, CEREALS PRODUCTS & PULSES	889	877	31	8	22	1	0	0

- ×

#		FOOD PRODUCT CATEGORY		No. of	No. of		Details of No	Details of Non-Conforming Samples							
	CATEGOI	RY	Samples collected	Samples Analysed	non-confo	orming	unsafe	Sub standard	Labelling defects/ Misbranding		sleading aims	Others			
5	MEAT AN	D MEAT PRODUCT	43	43	0		0	0	0		0	0			
6	EGG AND	EGG PRODUCTS	11	11	0		0	0	0		0	0			
7	FISH AND	FISH PRODUCTS	33	33	0		0	0	0		0	0			
8	SWEETS	& CONFECTIONERY													
	8.1	SWEETS	5	5	0		0	0	0		0	0			
	8.2	CONFECTIONERY	152	152	1		0	0	1		0	0			
	8.3	BAKERY PRODUCTS	310	308	0		0	0	0		0	0			
9	SWEETE	NERS INCLUDING HONEY AND SUGAR													
	9.1	SWEETENERS	5	5	0		0	0	0		0	0			
	9.2	HONEY	20	19	2		1	1	0		0	0			
	9.3	SUGAR	31	30	0		0	0	0		0	0			
	9.4	JAGGERY	6	6	0		0	0	0		0	0			
10	SALT & IC	DDIZED SALT	28	28	0		0	0	0		0	0			
11	SPICES A	AND CONDIMENTS													
	11.1	WHOLE	9	9	0		0	0	0		0	0			
	11.2	POWDER	174	172	8		5	1	2		0	0			
12	BEVERAG	GES													
	12.1	ALCOHOLIC	0	0	0		0	0	0		0	0			
	12.2	NON-ALCOHOLIC (CARBONATED)	7	7	0		0	0	0		0	0			
	12.3	NON-ALCOHOLIC (NON CARBONATED) (INCLUDING THERMALLY PROCESSED FRUITS & VEGETABLES JUICES ETC.)	88	86	1		0	0	1		0	0			
	12.4	MINERAL WATER	1	1	0		0	0	0		0	0			

#	FOOD PRO		No. of	No. of	No. of	Details of No	on-Conforming Samp	les		
	CATEGOR	YY	Samples collected	Samples Analysed	non-conforming Samples	unsafe	Sub standard	Labelling defects/ Misbranding	Misleading claims	Others
	12.5	PACKAGED DRINKING WATER	19	19	1	0	1	0	0	0
13	SAVOURI	ES / NAMKEENS	43	43	1	0	0	1	0	0
14	TEA, COF	FEE, COCOA, CHICORY & INFUSION	83	82	17	13	1	3	0	0
15	INFANT M	ILK SUBSTITUTES	0	0	0	0	0	0	0	0
16	INFANT FO	OOD (WEANING FOOD)	12	12	0	0	0	0	0	0
17		CATECHU, PANMASALA FRESHNERS	2	2	0	0	0	0	0	0
18	PREPARE	D FOOD					!			
	18.1	HOTELS/RESTAURANTS	17	17	0	0	0	0	0	0
	18.2	CATERER/CLUB CANTEEN	0	0	0	0	0	0	0	0
	18.3	DHABA/FOOD VENDING ESTABLISHMENT	0	0	0	0	0	0	0	0
	18.4	MID-DAY MEAL/ICDS	0	0	0	0	0	0	0	0
19		EEUTICALS/HEALTH SUPPLEMENTS DU FOOD PRODUCTS	4	4	0	0	0	0	0	0
20	FOOD AD	DITIVES	31	31	1	0	1	0	0	0
21	OTHER M	ISCELLANEOUS FOOD ARTICLES	42	42	0	0	0	0	0	0





Financial Year: 2024-2025

Sr. No.	Name of Food Safety Officer	Area of Operation /District	Address	Contact No.	Email ID		
1	PADMA ANGMO	DURBUK,NYOMA	DAMBUCHAN AGLING, LE	9906061683	padmaleh2015@gmail.com		
2	PADMA YANGZES	KHALTSI, LIKER	DAMBUCHAN AGLING, LE	9797567632	padmazeys1992@gmail.co		
3	TSERING CHOROL	NUBRA	DAMBUCHAN AGLING, LE	9906146647	tchorol55@gmail.com		
4	ABDUL MAJID	LEH HQ, KHARU	DAMBUCHAN AGLING, LE	9622218203	am4993176@gmail.com		
5	GAZANFAR ALI	DRASS	INQLAB MANZIL QATILGAI	9596733614	agazanfar01@gmail.com		
6	SHANAZ ZAHRA	SANKOO	INQLAB MANZIL QATILGAI	7889543566	shanaz.zohra99@gmail.coı		
7	SAMSIYA KHATOON	SHAKAR CHIKTEN	INQLAB MANZIL QATILGAI	6005805618	samsiyakhatoon@gmail.co		
8	MOHD ALI	ZANSKAR	INQLAB MANZIL QATILGAI	8082708614	alifeekary111@gmail.com		

Add Row

Delete Row

OR Upload PDF or XLSX file as per the above format :

Choose File No file chosen

File Uploaded (files/officers/Ladakh_FSO_2024-2025.xlsx)